MINEOLA UTILITIES - 037324-2

\$0.00

98 387

108

\$7,350.57

\$9,366.90

23



\$955.81

\$109,263.21

\$137,404.83

604

736

Feb-21

Previous

Total

Client Monthly History Analysis										
Month	Accounts Assigned	Assigned Amount	Assign Average Bal	Current Collected	Collected ToDate		Accounts Cancelled	Cancelled Amount		Ave Age
Dec-22	12	\$2,442.38	\$203.53	\$367.10	\$367.10	15.0%	6 0	\$0.00) 1	1 128
Nov-22	10	\$1,507.19	\$150.72	\$0.00	\$0.00	0.0%	0	\$0.00	0	128
Oct-22	1	\$82.47								_
Sep-22	6	\$862.77	\$143.79	\$0.00	\$0.00	0.0%	6 0	\$0.00	0	134
Aug-22	3	7-00								
Jul-22	6	\$851.91	\$141.99	\$0.00	\$270.01	31.7%	6 0	\$0.00	1	1 122
Jun-22	9	\$1,767.16	\$196.35	\$0.00	\$283.43	16.0%	6 0	\$0.00	2	135
May-22	0	\$0.00	\$0.00	\$0.00	\$0.00	0.0%	6 0	\$0.00	0	0
Apr-22	4	, Q025.52						\$1,416.20		
Mar-22	4	\$1,416.20	\$354.05	\$0.00	\$0.00	0.0%	6 0	\$0.00	0	
Feb-22	10	\$1,906.92						7		_
Jan-22	5	7-,000.01			\$0.00					
Dec-21	6					0.0,1				
Nov-21	6					8.4%				
Oct-21	7	φ, 11.5E								
Sep-21	3	7000						70.00		
Aug-21	11									_
Jul-21	4	ψ1,510.75						70.00		
Jun-21	5	\$437.71						7		
May-21	5	\$1,051.66	\$210.33							_
Apr-21	2	\$200.41			\$0.00	0.0%	6 0	\$0.00	0	_
Mar-21	5	\$570.67	\$114.13	\$0.00	\$0.00	0.0%	6 0	\$0.00	0	13

\$0.00

\$0.00

\$367.10

\$218.73

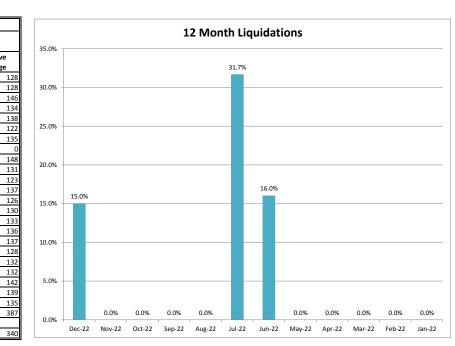
\$15,357.22

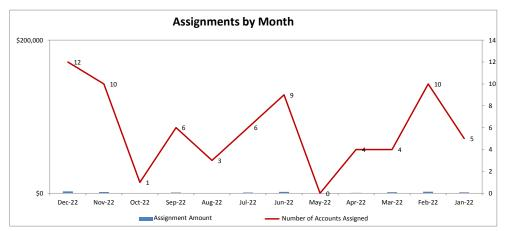
\$17,121.01

22.9%

14.1%

12.5%

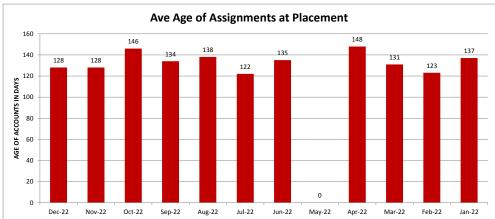




\$119.48

\$180.90

\$186.69



Date:

December 30, 2022